theRonda S360-100 UP WH

Item no.: 2080520



Präsenzmelder & Bewegungsmelder Deckenmontage innen

Description

- Passive infra-red presence detector for flush-mounted ceiling installation
- Circular detection area 360°, up to Ø 8 m (50 m²) at mounting height 3 m
- 1 channel light (Relay, 230 V)
- Automatic presence- and brightness-dependent control for lighting
- Mixed light measurement suitable for fluorescent lamps (FL/PL/ESL), halogen/incandescent lamps and LEDs
- Choice of fully or semi-automatic operation
- Adjustable brightness switching value, teach-in function
- Reduction of switch-off delay time in the event of short presence (brief-presence)
- Connection option for sensors or switches for manual switching with automatic recognition of sensor/switch
- Pulse function for staircase light time switch
- Switch-on delay and switch-off delay configurable
- Sensitivity adjustable
- Detection area can be limited using cover clip
- Ready for immediate use due to factory preset
- An optional remote control is required for changing the values and attitudes
- Test mode for checking function and detection area
- Ceiling installation in flush-mounted socket
- Ceiling installation also possible with surface-mounted frame
- User remote control theSenda S, service remote control theSenda P, management remote control SendoPro (optional)



theRonda S360-100 UP WH Item no.: 2080520

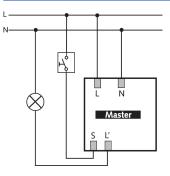


Technical data

	theRonda S360-100 UP WH	
Operating voltage	110 – 230 V AC	
Frequency	50 – 60 Hz	
Installation height	2 – 4 m	
Minimum height	> 1,7 m	
Installation type	Ceiling installation	
Colour	White	
Switching output	Light	
Power consumption	~0.1 W	
Light measurement	Mixed light measurement	
Setting range brightness	30 – 3000 lx	
Light switch-off delay	10 s - 60 min	
Lamps	Incandescent/halogen lamps, fluorescent lamps, Energy saving lamps, LEDs	
Incandescent/halogen lamp load	2300 W	

	theRonda S360-100 UP WH		
Compact and flourescent lamps	t lamps 1150 VA ($\cos \phi = 0,5$)		
Inrush current	max. 800 A / 200 µs		
LED lamp < 2 W	60 W		
LED lamp 2-8 W	600 W		
LED lamp > 8 W	600 W		
Type of connection	Screw terminals		
Max. cable cross section	max. 2 x 2,5 mm ²		
Size of concealed housing	Ø 55 mm (NIS, PMI)		
Detection range	50 m² (ø 8 m 360°)		
Detection angle	360°		
Ambient temperature	-15°C 50°C		
Impact resistance	IK04		
Type of protection	IP 54 (when fitted)		

Connection example



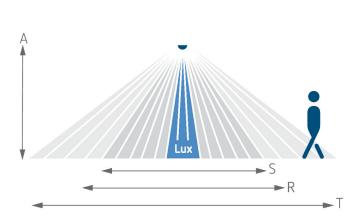
Detection range for planning applications at a temperature of 21 °C

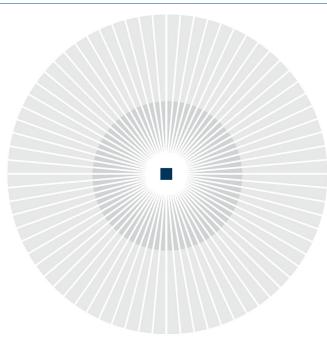
Mounting height (A)	Sitting (S)	Diagonally (T)	Head on to (R)
2 m	5 m² 2.5 m	38 m² 7 m	5 m ² 2.5 m ²
2.5 m	7 m² 3 m	38 m² 7 m	7 m² 3 m
3 m	13 m² 4 m	50 m² 8 m	13 m² 4 m
3.5 m		50 m 8 m	13 m² 4 m
4 m		64 m² 9 m	13 m² 4 m

theRonda S360-100 UP WH Item no.: 2080520

theben

Detection range for planning applications at a temperature of 21 °C





Detection range according to Sensnorm IEC 63180

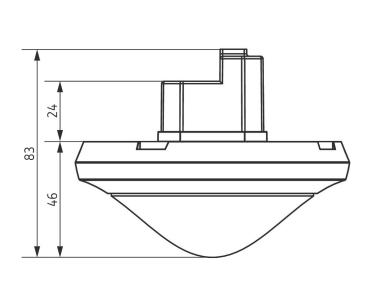
Mounting height (A)	Diagonally (T)	Head on to (R)	Sitting (S)
2.5 m	50 m² 8 m	28 m² 6 µm	20 m² 5 m
4 m	79 m² 10 m	71 m² 9.5 m	

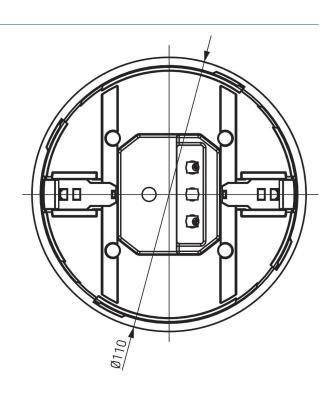
theRonda S360-100 UP WH

Item no.: 2080520

theben

Scale drawings





Accessories

theSenda P Item no.: 9070910



Masking clip Item no.: 9070921



theSenda S Item no.: 9070911



QuickSafe Item no.: 9070531



Surface frame 110A GR Item no.: 9070913



Surface frame 110A WH Item no.: 9070912



theSenda B Item no.: 9070985



theben

Cover 110 GR Item no.: 9070591



Subject to technical changes and misprints

additional information at: www.theben.de/product/2080520

The load data are determined with exemplary selected illuminants and are therefore typical data due to the large number of available products.

theRonda S360-100 UP WH Item no.: 2080520



Accessories

Ceiling installation box 68A Item no.: 9070992



Surface frame 110A BK Item no.: 9070600



Cover 110 BK Item no.: 9070851

